# **Operating Instructions**





Bluestreak Equipment 1645 Hwy #3, Delhi Ontario, Canada N4B2W6

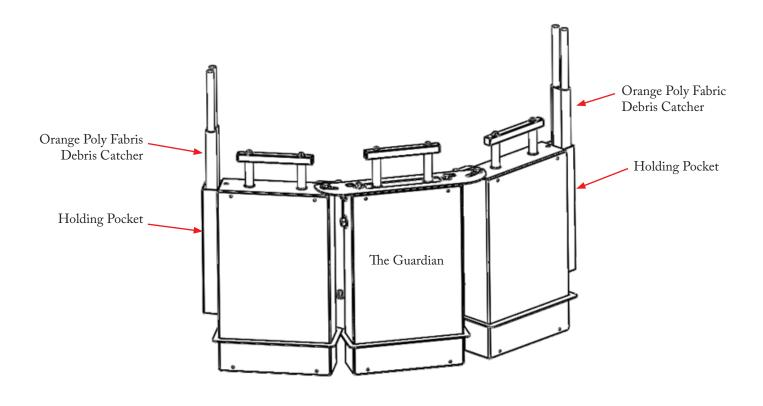
### The Guardian Operating Instructions

#### **STEP 1 - Collect Debris**

With The Guardian on the forklift sweep the area for metal debris. Debris will be picked up by the Guardian magnet and collect on the bottom of the magnetic sweeper.

#### **STEP 2 - Remove Debris from Magnet**

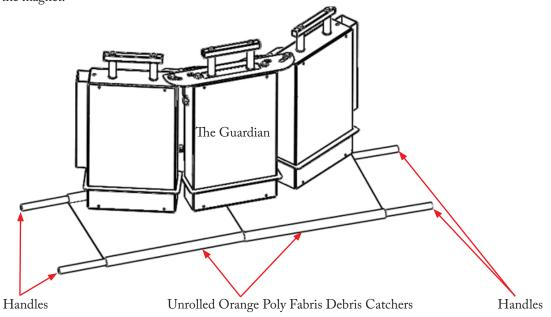
A. Remove Orange Poly Fabric Debris Catchers from Holding Pockets located on each side of The Guardian.



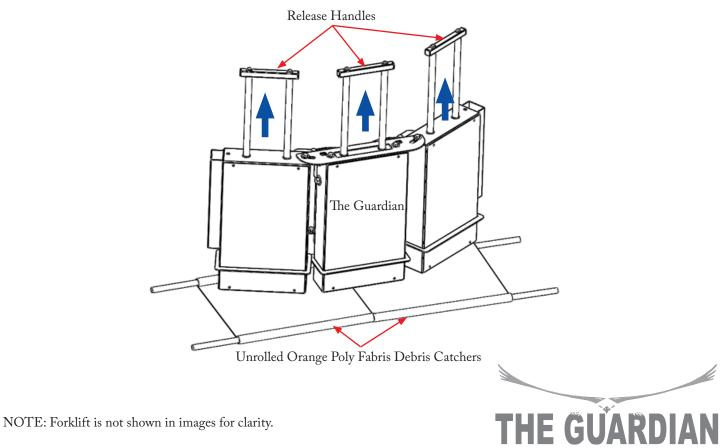


NOTE: Forklift is not shown in images for clarity.

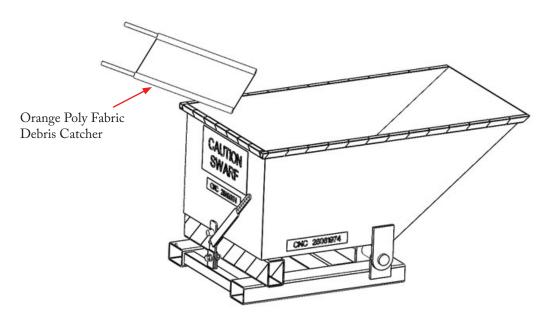
B. Place both unrolled Poly Fabric Debris Catchers on the Ground underneath the magnet.



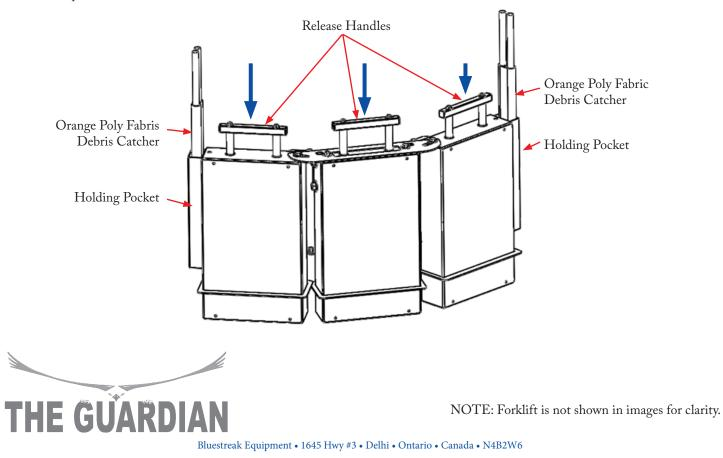
C. Pull upwards on each of the 3 Release Handles until they contact the internal upward stopper. The upward stopper will hold the magnets in the up position. The debris will fall off the bottom of the magnet onto the debris catchers.



C. Pickup the Poly Fabric Debris Catchers one at a time and dispose of the collected metal debris into appropriate scrap/ swarf/garbage bin.



D. Roll up and reinsert Poly Fabric Debris Catchers into Holding Pockets and push all 3 Release Handles down to bottom position.



### Parts

All parts are available for the Guardian magnetic sweeper directly from Bluestreak Equipment at: www.bluestreakequipment.com

## Video Resources

All Guardian Operating Instructions are available in video format online at www.bluestreakequipment.com



 $www.bluestreak equipment.com \bullet 519\text{-}582\text{-}1386 \bullet info@bluestreak equipment.com$ 

Bluestreak Equipment • 1645 Hwy #3 • Delhi • Ontario • Canada • N4B2W6 www.bluestreakequpment.com